

# John D. Runkle School

School Staff Spring 2018



Report created by Panorama Education





## **Summary**

Topic Description	Results	Compa	Comparison	
District Climate	36%  5 since last survey	<b>44</b> % <b>48</b> %	K - 8 Brookline Public Schools	
Educating All Students	<b>72%</b> ▼8 since last survey	69% 71%	K - 8 Brookline Public Schools	
Feedback	23%  ▼4 since last survey	21% 26%	K - 8 Brookline Public Schools	
Professional Learning	<b>32%</b> ▼8 since last survey	35% 36%	K - 8 Brookline Public Schools	
School Climate	<b>58%</b> ▼ <b>15</b> since last survey	60% 64%	K - 8 Brookline Public Schools	
School Leadership	30%  ▼32 since last survey	<b>43% 49%</b>	K - 8 Brookline Public Schools	
Staff-Family Relationships	<b>71%</b> ▼9 since last survey	68% 69%	K - 8 Brookline Public Schools	
Staff-Leadership Relationships	<b>43% ▼28</b> since last survey	58% 62%	K - 8 Brookline Public Schools	



### **Teaching Efficacy**

**67%** 

since last survey

61%

K - 8

64%

Brookline Public Schools

77 responses



### **District Climate**

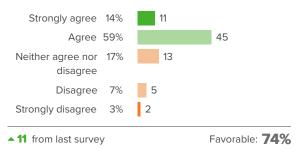
Your average Change since last survey 77 responses

K - 8 Grouping average:

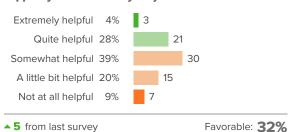
District average: 48% Brookline Public Schools

How did people respond?

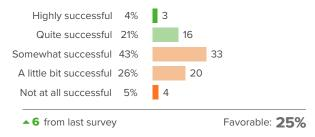
#### Q.1: At work I have the opportunity to do what I do best every day.



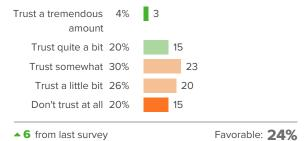
#### Q.2: How helpful are district leaders in providing the support you need to do your job well?

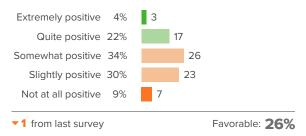


#### Q.3: How successful are district leaders in communicating important information to staff?



Q.4: To what extent do you trust the district leaders to do what they say they will do?





Q.5: Overall, how positive is the working environment in the district as a whole?



## **Educating All Students**

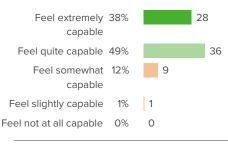
Your average Change
72% Since last survey

K - 8 Grouping average: **69%** K - 8

District average: **71%** Brookline Public Schools

How did people respond?

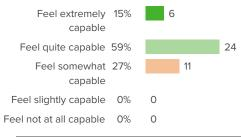
# Q.1: To what extent do you feel capable of interacting with students at this school who are from a different racial and/or cultural background from your own?



▼2 from last survey

what extent do you feel capable of addressing the situation?

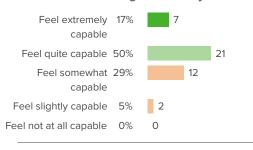
Q.2: When an issue of diversity arises in your class, to



▼ 14 from last survey

Favorable: 73%

# Q.3: To what extent do you feel capable of incorporating material about people from different racial or cultural backgrounds into your curriculum?

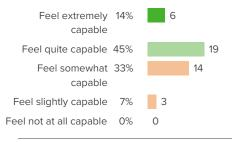


▼ 16 from last survey

Favorable: **67%** 

Favorable: 86%

# Q.4: To what extent do you feel capable of having conversations about race with your students?



**▼3** from last survey

Favorable: 60%



### **Feedback**

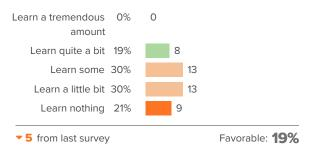
Your average Change since last survey 77 responses

K - 8 Grouping average:

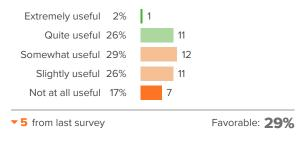
District average: **26%** Brookline Public Schools

How did people respond?

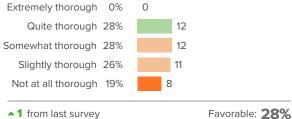
#### Q.1: How much do you learn from the teacher evaluation processes at your school?



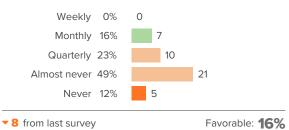
Q.2: How useful do you find the feedback you receive on your teaching?



#### Q.3: At your school, how thorough is the feedback you receive in covering all aspects of your role as a teacher?



Q.4: How often do you receive (formal or informal) feedback on your teaching?





## **Professional Learning**

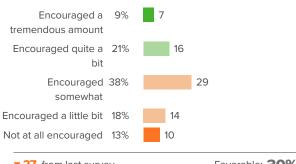
Your average Change since last survey 77 responses

K - 8 Grouping average: 35%

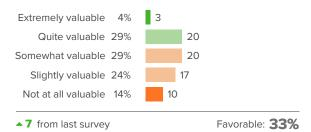
> District average: 36% Brookline Public Schools

How did people respond?

#### Q.1: At this school, to what extent are your ideas and suggestions for improvement encouraged?

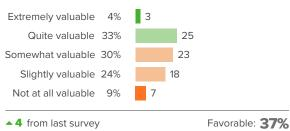


Q.2: How valuable are the professional development opportunities that are organized by this school (or, for BHS teachers, department)?

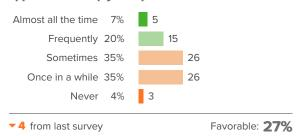


▼ 27 from last survey Favorable: 30%

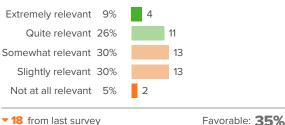
#### Q.3: How valuable are the professional development opportunities that are organized by district staff?



Q.4: How often do your professional development opportunities help you explore new ideas?



Q.5: How relevant have your professional development opportunities been to the content that you teach?



Favorable: 35%



### **School Climate**

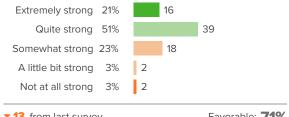
Your average Change since last survey 77 responses

K - 8 Grouping average: **60%** K-8

> District average: **64%** Brookline Public Schools

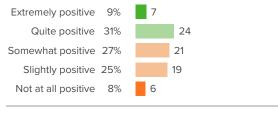
How did people respond?

#### Q.1: To what extent does this school have a strong sense of community?



▼ 13 from last survey Favorable: 71%

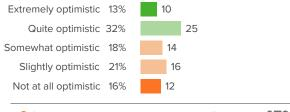
#### Q.2: Overall, how positive is the working environment at this school?



▼ 37 from last survey

Favorable: 40%

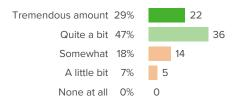
#### Q.3: How optimistic are you that this school will continue to improve?



▼9 from last survey

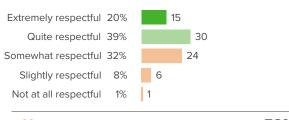
Favorable: 45%

#### Q.4: To what extent is there a culture of collaboration among educators in their school?



Favorable: 75%

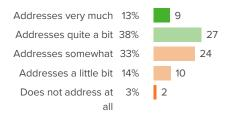
#### Q.5: How respectful are the relationships between staff and students at this school?



▼ 29 from last survey

Favorable: 59%

#### Q.6: How well does this school address matters related to students' socioeconomic status?

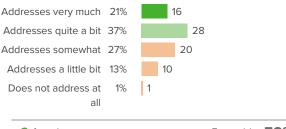


▲1 from last survey

Favorable: 50%

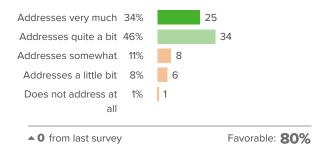


#### Q.7: How well does this school address matters related to students' race/ethnicity?

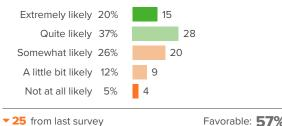


▲3 from last survey Favorable: 59%

#### Q.8: How well does this school address matters related to students' disabilities?

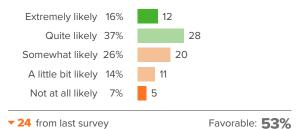


Q.9: If a friend or colleague were looking for a school to send their children, how likely would you be to recommend this school to them?

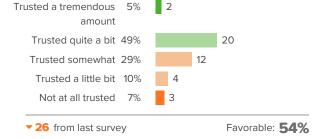


Favorable: 57%

Q.10: If a friend or colleague were looking for a teaching job, how likely would you be to recommend this school to them?



Q.11: To what extent are teachers at this school trusted to teach in the way they think is best?



Page 9 of 15 | This report was created on Thursday, June 07, 2018



## **School Leadership**

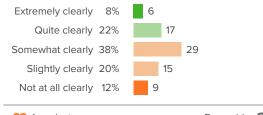
Your average Change
30%
30%
since last survey

K - 8 Grouping average: 43% K - 8

District average: 49% Brookline Public Schools

How did people respond?

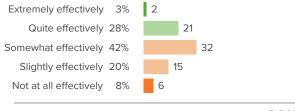
# Q.1: How clearly do school leaders communicate and reinforce their goals for this school?



▼ 33 from last survey

Favorable: 30%

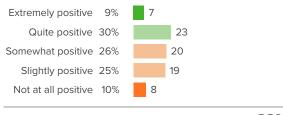
## Q.2: How effectively do school leaders communicate important information to staff?



▼ 26 from last survey

Favorable: 30%

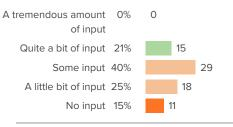
#### Q.3: How positive is the culture of this school?



▼ 43 from last survey

Favorable: 39%

# Q.4: When the school (or, for BHS teachers, department) makes important decisions, how much input do staff members have?



▼ 25 from last survey

Favorable: 21%



## **Staff-Family Relationships**

Your average Change
71%

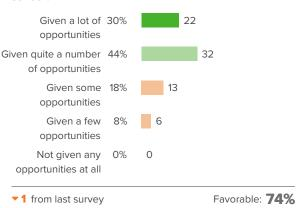
71 since last survey

K - 8 Grouping average: **68%** K - 8

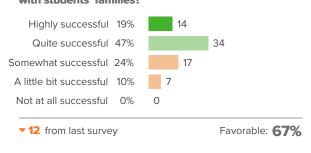
District average: **69%** Brookline Public Schools

How did people respond?

# Q.1: To what extent are parents/guardians given opportunities to be meaningfully involved at this school?



# Q.2: How successful is this school in communicating with students' families?



# Q.3: At this school, how respectful are the parents towards you?





## **Staff-Leadership Relationships**

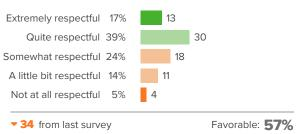
Your average Change since last survey 77 responses

K - 8 Grouping average:

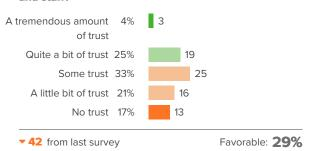
District average: **62%** Brookline Public Schools

How did people respond?

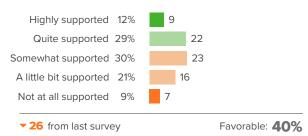
#### Q.1: How respectful are this school's leaders towards you?



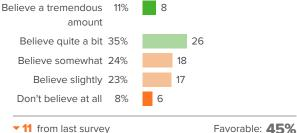
#### Q.2: How much trust exists between school leaders and staff?



#### Q.3: To what extent do you feel supported by this school's leaders?



Q.4: To what extent do you believe this school's leaders will do what they say they will do?





## **Teaching Efficacy**

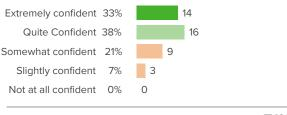


K - 8 Grouping average:

District average: 64% Brookline Public Schools

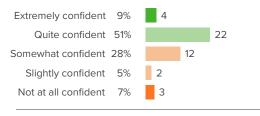
How did people respond?

#### Q.1: How confident are you that you can meet the learning needs of students with disabilities?



▼ 9 from last survey Favorable: 71%

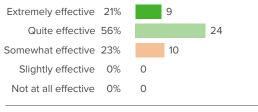
#### Q.2: How confident are you that you can move through material at a pace that works well for each of your students?



▲ 0 from last survey

Favorable: 60%

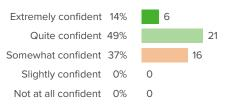
#### Q.3: How effective do you think you are at managing particularly disruptive classes?



▼6 from last survey

Favorable: 77%

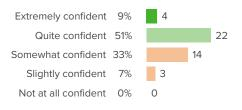
#### Q.4: How confident are you that you can engage students who typically are not motivated?



▲ 0 from last survey

Favorable: 63%

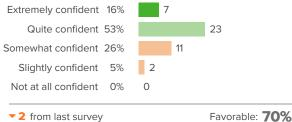
#### Q.5: How confident are you that you can meet the learning needs of students whose first language is not **English?**



▲ 5 from last survey

Favorable: 60%

#### Q.6: How confident are you that you can meet the learning needs of your most advanced students?



▼ 2 from last survey





# Other questions

How did people respond?		



